Characterization and valorization of polysaccharides from microalgae

T. Bouanati^{a,b,c}, J-C Cabrera^c, J.Odent^b, J-M Raquez^b, P. Gerbaux^a

^aOrganic Synthesis and Mass Spectrometry Lab (S²MOs), University of Mons (UMons) ^bLaboratory of Polymeric and Composite Materials (SMPC), University of Mons (UMons), ^cMateria Nova Biotech – Ghislenghien

Avenue Maistriau, 19, Mendeleiev Building, B-7000 Mons, Belgium - tiffani.bouanati@umons.ac.be

Introduction

Microalgae are unicellular autotrophic organisms that are cultivated and exploited to produce biofuel from lipids. Currently, two main problems are encountered: the high production cost and the low yield. To make the process profitable and to solve the first problem, it is necessary to exploit the non-energetic part of the microalgae and more particularly the polysaccharide fraction. The project thereby aims to produce, characterize and valorize these polysaccharides. The selected microalgae is Spirulina Platensis, a cyanobacterium belonging to the prokaryotic blue algae [1]



Polysaccharide extraction from the spirulina biomass is currently being optimized. As a model polysaccharide, Alginate, a commercial polysaccharide (100000g/mol) extracted from macroalgae, has been selected for the present studies.

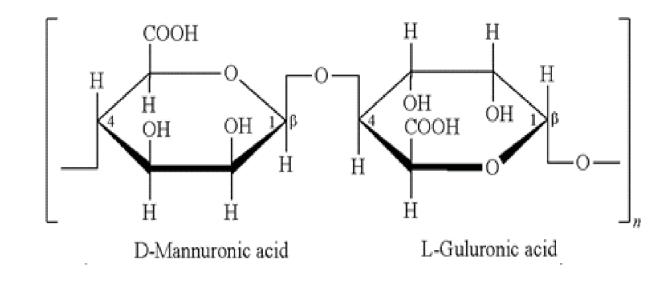


Figure 1 : microalgae cultures

Figure 2 : structure of alginate

Goals of the project and first results .

Production of oligosaccharides and polysaccharides

Oligosaccharides

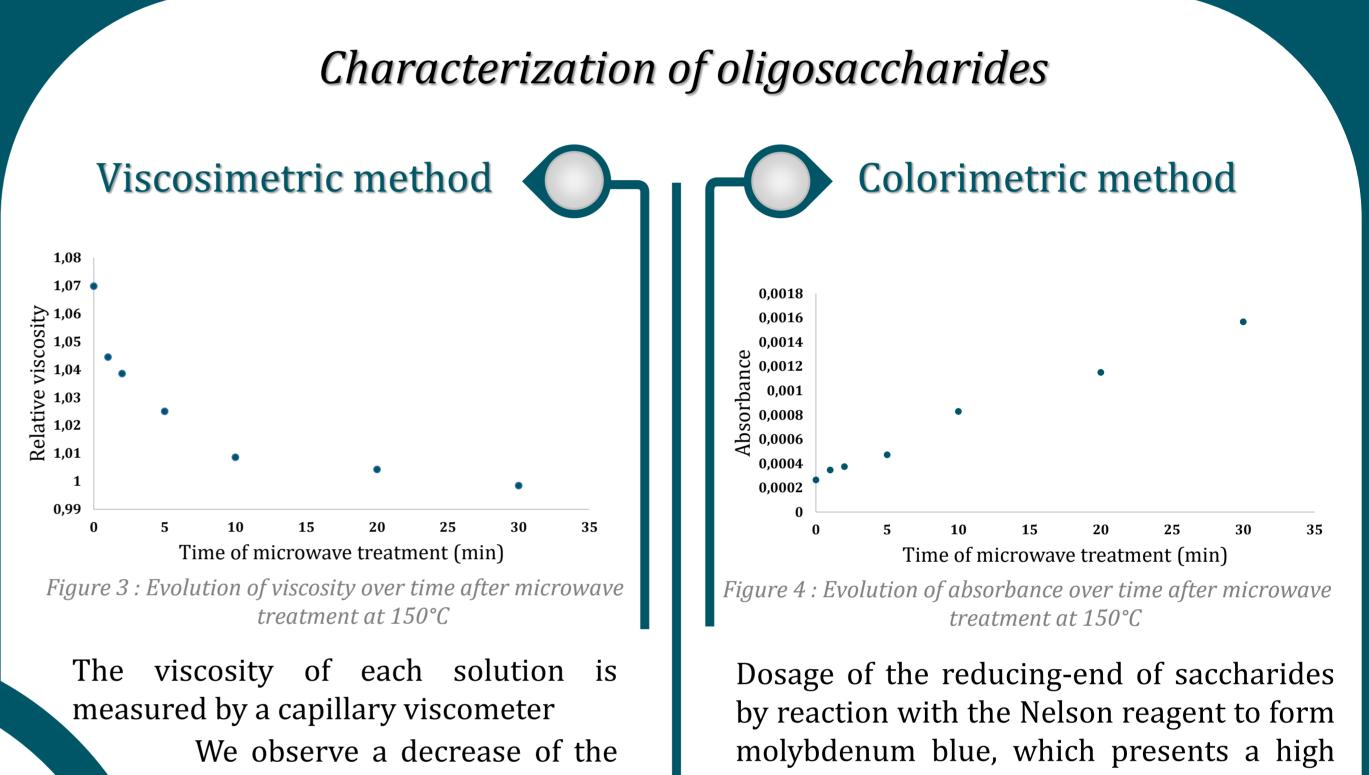
They can be produced by organic synthesis or degradation of naturally occuring polysaccharides. However, the synthesis of oligosaccharides is more complex than other polymers due to the numerous combinations, the anomericity and the configuration of the carbohydrates. Since the past decades, differents producing methods of oligosaccharides by depolymerization have thereby been investigated [2],[3] such as chemical, physical or enzymatic degradation. Green chemistry methods, particularly microwave treatments appear to be promising [4]



Hydrolysis of alginate by microwave treatment at different pH, temperatures and reaction times. The best results are obtained for microwave treatment at 150°C at pH 5

Polysaccharides

Optimisation of the conventional method by using a physical method : ultrasound-assisted extraction in water.



Valorization of oligosaccharides and polysaccharides

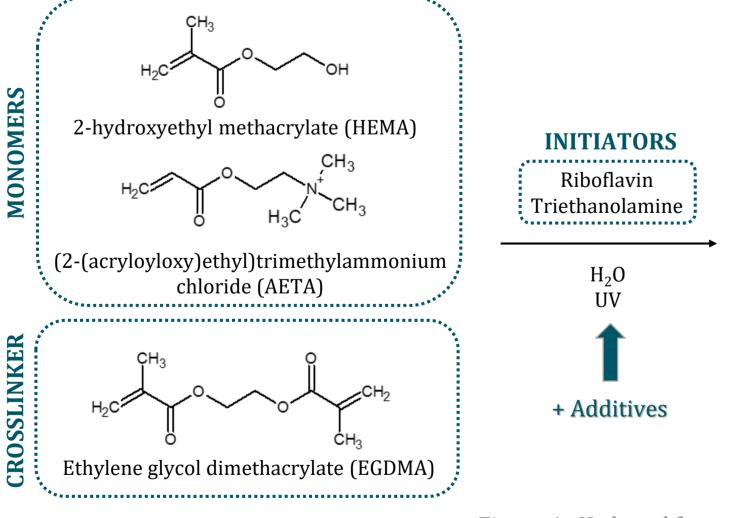
Oligosaccharides

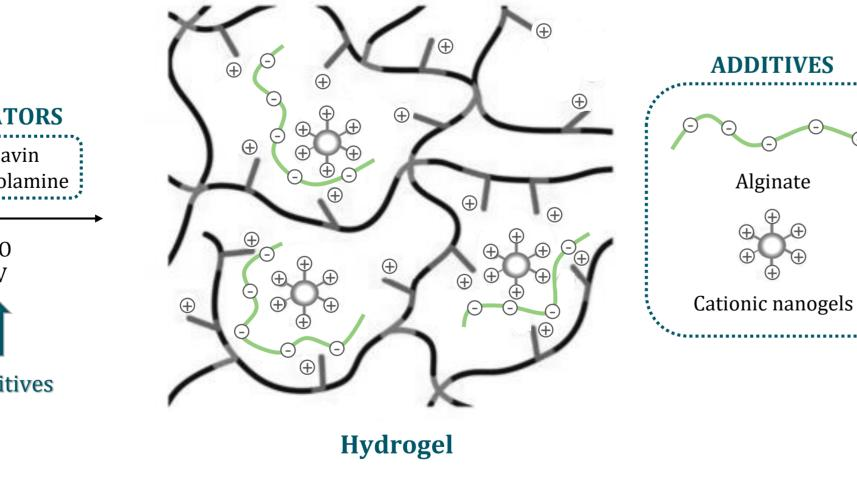
Study of biologicals properties of oligosaccharides, particularly for biostimulation of plants [6]

Polysaccharides

ONOMERS

Hydrogels formation by photopolymerization using stereolithography technology (3D printing) with different pourcentage of additives to enhance mechanicals properties of hydrogels [7]





3

2

Figure 6 : Hydrogel formation by photopolymerization

viscosity over time, which smaller demonstrates that molecules are present

absorbance at 595 nm [5] We observe an increase of the absorbance over time, which confirms the hydrolysis efficiency.

Structural analyses : mass spectrometry

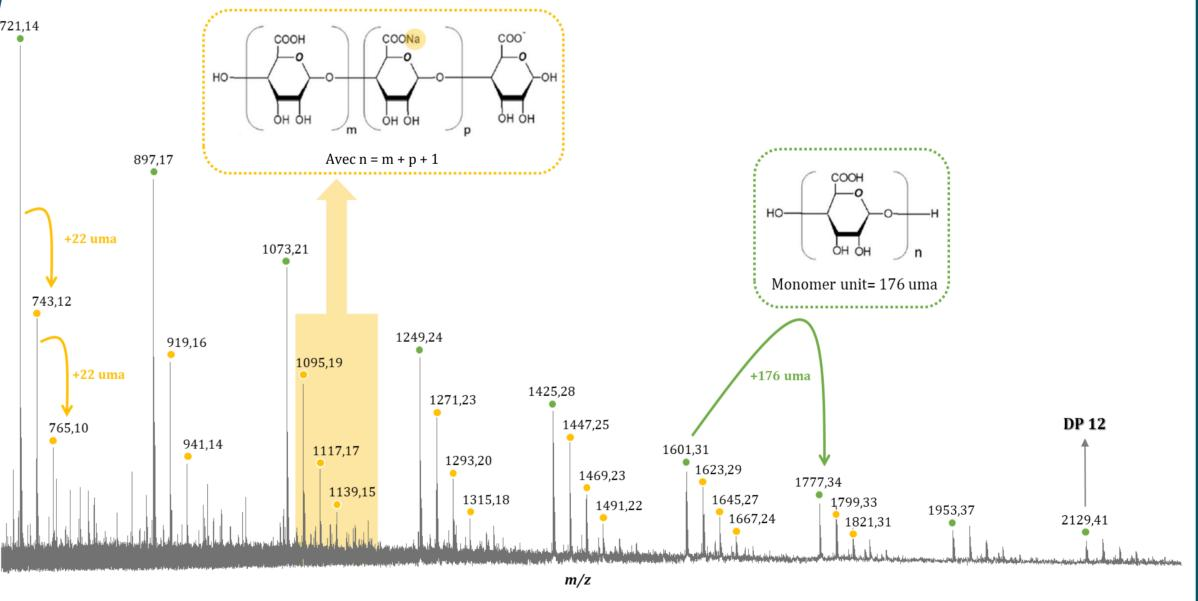


Figure 5 : ESI-MS of alginate treated at 150°C during 1 minutes

ESI-MS : Electrospray ionization mass spectrometry In negative mode from methanol

MALDI-MS : Matrix assisted laser desorption/ionization mass spectrometry In positive mode with DHB/DMA as matrix In negative mode with harmane as matrix

Conclusion and outlook

Currently, we produced oligosaccharides by microwave treatment at 150°C in 1 minute from alginate in water. This method seems really promizing because no chemical reagents are required. The hydrolysis reaction is achieved in short reaction time. The hydrolysates are characterized by common methods, such as viscosimetry and reducing sugar analysis. ESI-MS measurements are clearly adding a great analytical values, when determining the composition and the structures of the oligosaccharide mixtures. GPC measurements are also in progress to have an information on the yield of oligosaccharides produced.

Those preliminary results pave the way to our further investigations that intend to prepare tailormade oligosaccharidic mixtures starting from algae-derived polysaccharides for which no enzyme is to date identified for the production of oligosaccharides.

Materia Nova

Acknowledgments

This work is supported by the "Region Wallonne DG06" and is part of the Algotech project – "Plateforme intégrée pour l'étude de la filière microalgae" (Convention n° 1510612). The MS laboratory also thanks the FRS-FNRS for financial support in the acquisition of the Waters QToF Premier mass spectrometer and for continuing support. JMR is "Chercheur Qualifié FRS-FNRS".

References

[1] Delattre, Advances, 34(7), 1159–1179 (2016). [2] J. Courtois, Curr. Opin. Microbiol., vol. 12, no. 3, pp. 261–273 (2009) [3] F. A. de Moura, F. T. Macagnan, and L. P. da Silva, Int. J. Food Sci. Technol., vol. 50, no. 2, pp. 275–281 (2015) [4] G. Zhou, Y. P. Sun, H. Xin, Y. Zhang, Z. Li, and Z. Xu, Pharmacol. Res., vol. 50, no. 1, pp. 47–53 (2004) [5] J. Hospital, The Journal of Biological Chemistry, 03(2), 375–380 (1944) [6] P. Du Jardin, Scientia Horticulturae, 196, 3–14 (2015) [7] J. Odent, Advanced Functional materials, 1701807, 1–10 (2017)